

2.5V/3.3V LVPECL FS XO

NX52SB



5.0 x 3.2mm Ceramic SMD

Product Features

- 4 selectable output frequencies
- Very low phase jitter < 1.0ps RMS max.
- Wide frequency range $5 \sim 1000 MHz$
- Thicker crystal for improved reliability
- Low supply current 80mA max.
- Industrial Temperature Range
- Pb-free & RoHS compliant
- Fast lead time

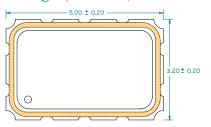
Product Description

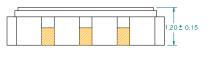
The NX52SB XO series is a high performance LVPECL crystal oscillator family with very low jitter performance. Depending on customers' needs, this family devices can support 4 different frequencies using the FS select pins. It supports various options including wider frequency range, 2.5V/3.3V voltage, and various stabilities. It is designed to meet the clock source specifications for communication systems, and other high performance equipment.

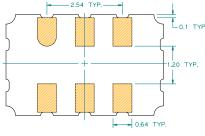
Applications

- Networking systems
- Servers and storage systems
- Profession video equipments
- Test and measurement
- FPGA/ASIC clock generation

Package: (Scale: none, Dimensions are in mm)

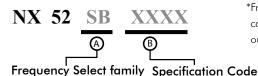






*Extended high frequency power decoupling is recommended (see test circuit for minimum recommendation). To ensure optimal performance, do not route RF traces beneath the package.

Part Ordering Information:



Recommended Land Pattern:

Pin Functions:

Pin	Function						
1	FS1						
2	FS0						
3	Ground						
4	Q						
5	Q						
6	V _{CC}						

Frequency Select Table:

	•	
FS0	FS1	Output
0	0	Freq. 1*
0	1	Freq. 2*
1	0	Freq. 3*
1	1	Freq. 4*

*Freq. 1, Freq. 2, Freq. 3, Freq. 4 can be any frequencies within the output frequency range.

SaRonix-eCera[™] is a Pericom® Semiconductor company • US: +1-408-232-9100 TW: +886-3-4518888

15-0052



Ultra Low Jitter PLL Crystal Oscillator 5.0 x 3.2mm

Electrical Performance

Parameter		Min.	Тур.	Max.	Units	Notes
Output Frequency		5		1000	MHz	
Complex Walter and		3.135	3.3	3.465	V	
Supply voltage	Supply Voltage		2.5	2.625	V	
Supply Current		80 mA				
Frequency Stability		±20		±50	ppm	±20ppm is for -20°C to 70°C only
Operating Temperat	ure Range	-40	-40 +85 °C			
Output Logic 0, VOL	,			V _{CC} -1.55 V		
Output Logic 1, VOH]	V _{CC} -1.2 V				
Output Load		50Ω to V _{CC} -2V output termination			termination	
Duty Cycle		45		55 % Measured 50% V _{CC}		
Rise and Fall Time			400 ps Measured 20/80% of waveform			Measured 20/80% of waveform
Jitter, Accumulated,	RMS (1-σ)			6 ps 20.000 adjacent periods		20.000 adjacent periods
	< 40MHz		0.4	1	ps	12kHz to 5 MHz frequency band
Jitter, Phase, RMS	40 to 1000MHz		0.4	1	ps	12kHz to 20 MHz frequency band
	125MHz, 156.25MHz		0.4	0.6	ps	12kHz to 20 MHz frequency band
Jitter, pk-pk		40 ps 100,000 random periods			100,000 random periods	

Notes:

- Stability includes all combinations of operating temperature, load changes, rated input (supply) voltage changes, initial calibration tolerance (25°C), aging (1 year at 25°C average effective ambient temperature), shock and vibration.
- Phase jitter typical value is depending on output frequencies.
- For specifications other than those listed, please contact sales.

Frequency Select Function

Parameter	Min.	Тур.	Max.	Units	Notes
Input Voltage (pin 1 & pin 2), FS1 & FS0	0.7 V _{CC}			V	
Input Voltage (pin 1 & pin 2), FS1 & FS0			0.3 V _{CC}	V	
Settling Time after FS Change			10	ms	
Start up Time			10	ms	

Absolute Maximum Ratings

Parameter	Min.	Тур.	Max.	Units	Notes
Storage Temperature	-55		+125	°C	

For the latest product information visit: http://www.pericom.com/products/crystals-and-crystal-oscillators/hiflex-xo/?part=NX52SB

For test circuit go to: http://www.pericom.com/pdf/sre/tc-pecl-sb.pdf

For soldering reflow profile and reliability test ratings go to: http://www.pericom.com/pdf/sre/reflow.pdf

For tape and reel information go to: http://www.pericom.com/pdf/sre/tr 5032 xo.pdf



All specifications are subject to change without notice.