

2.5V/3.3V CML FS XO

NX26SA



2.5 x 2.0mm Ceramic SMD

Product Features

- 2 selectable output frequencies
- Very low phase jitter < 1.0ps RMS max.
- Wide frequency range $5 \sim 1000 \text{MHz}$
- Thicker crystal for improved reliability
- Low supply current 70mA max.
- Industrial Temperature Range
- Pb-free & RoHS compliant
- Fast lead time

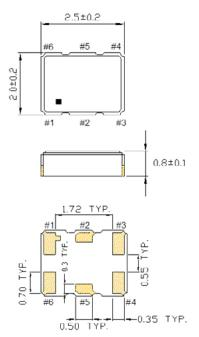
Product Description

The NX26SA XO series is a high performance CML crystal oscillator family with very low jitter performance. Depending on customers' needs, this family devices can support 2 different frequencies using the FS select pin. It supports various options including wider frequency range, 2.5V/3.3V voltage, and various stabilities. It is designed to meet the clock source specifications for communication systems, and other high performance equipment.

Applications

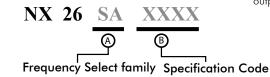
- Networking systems
- Servers and storage systems
- Profession video equipments
- Test and measurement
- FPGA/ASIC clock generation

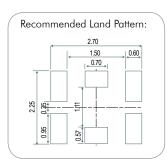
Package: (Scale: none, Dimensions are in mm)



*Extended high frequency power decoupling is recommended (see test circuit for minimum recommendation). To ensure optimal performance, do not route RF traces beneath the package.

Part Ordering Information:





Pin Functions:

Pin	Function						
1	OE Function						
2	FS						
3	Ground						
4	Q						
5	\overline{Q}						
6	V _{CC}						

Frequency Select Table:

FS	Output
0	Frequency 1*
1	Frequency 2*

*Frequency 1 and Frequency 2 can be any frequencies within the output frequency range.

SaRonix-eCera[™] is a Pericom® Semiconductor company • US: +1-408-232-9100 TW: +886-3-4518888 • www.pericom.com





Ultra Low Jitter PLL Crystal Oscillator 2.5 x 2.0mm

Electrical Performance

Parameter		Min.	Тур.	Max.	Units	Notes
Output Frequency		5		1000	MHz	
Supply Voltage		3.135	3.3	3.465	V	
		2.375	2.5	2.625	v	
Supply Current, Out	put Enabled			70	mA	OE tied to "1" or open
Supply Current, Out	put Disabled only			40	mA	Output is Hi-Z
Frequency Stability		±20		±50	ppm	±20ppm is for -20°C to 70°C only
Operating Temperat	ure Range	-40		+85	°C	
Output Load		100Ω connected between outputs		Output requires termination		
Differential Output	Voltage. V _{OD}	0.35 0.65 V		V		
Output Offset Volta	ge. V _{OS}	1.125		1.375	V	
Duty Cycle		45		55	%	Measured 50% V _{CC}
Rise and Fall Time				400	ps	Measured 20/80% of waveform
Jitter, Accumulated	lated, RMS (1-σ) 6 ps		ps	20.000 adjacent periods		
Jitter, Phase, RMS	< 40MHz		0.4	1	ps	12kHz to 5 MHz frequency band
	40 to 1000MHz		0.4	1	ps	12kHz to 20 MHz frequency band
	125MHz, 156.25MHz		0.4	0.6	ps	12kHz to 20 MHz frequency band
Jitter, pk-pk				40	ps	100,000 random periods

Notes:

- Stability includes all combinations of operating temperature, load changes, rated input (supply) voltage changes, initial calibration tolerance (25°C), aging (1 year at 25°C average effective ambient temperature), shock and vibration.
- 2. Phase jitter typical value is depending on output frequencies.
- 3. For specifications other than those listed, please contact sales.

Output Enable / Disable & Frequency Select Function

Parameter	Min.	Тур.	Max.	Units	Notes
Input Voltage (pin 1 & pin 2), OE & FS	0.7 V _{CC}			V	
Input Voltage (pin 1 & pin 2), OE & FS			0.3 V _{CC}	V	
Output Disable Delay			100	ns	
Output Enable Delay			100	ns	
Settling Time after FS Change			10	ms	
Start up Time			10	ms	

Absolute Maximum Ratings

Parameter	Min.	Тур.	Max.	Units	Notes
Storage Temperature	-55		+125	°C	

For the latest product information visit: http://www.pericom.com/products/crystals-and-crystal-oscillators/hiflex-xo/?part=NX26SA

For test circuit go to: http://www.pericom.com/pdf/sre/tc-cml-sa.pdf

For soldering reflow profile and reliability test ratings go to: http://www.pericom.com/pdf/sre/reflow.pdf

For tape and reel information go to: http://www.pericom.com/pdf/sre/tr_2520_xo.pdf

SaRonix-eCera™ is a Pericom® Semiconductor company • US: +1-408-232-9100 TW: +886-3-4518888 • www.pericom.com

All specifications are subject to change without notice.

