

2.5V/3.3V Frequency & Logic Selection XO

NX20SB



2.5 x 2.0mm Ceramic SMD

Product Features

- Programming capability & short lead time
- · Available CML, LVPECL, LVDS, HCSL and CMOS output
- Very low phase jitter < 1.0ps RMS max.
- Wide frequency range $5 \sim 1000 \text{MHz}$
- Thicker crystal for improved reliability
- Low supply current 80mA max.
- Industrial Temperature Range
- Pb-free & RoHS compliant

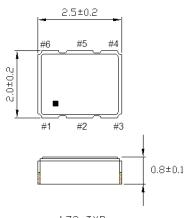
Product Description

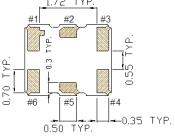
The NX20SBXO series is a high performance & programmable crystal oscillator family with very low jitter capability. Depending on customers' needs, this family devices can support different Logical types between CML, LVPECL, LVDS, HCSL and CMOS. It supports various options including wider frequency range, 2.5V/3.3V voltage, and various stabilities. It is designed to meet the clock source specifications for communication systems, and other high performance equipment.

Applications

- Networking systems
- Servers and storage systems
- Profession video equipments
- Test and measurement
- FPGA/ASIC clock generation
- Communication system

Package: (Scale: none, Dimensions are in mm)





*Extended high frequency power decoupling is recommended (see test circuit for minimum recommendation). To ensure optimal performance, do not route RF traces beneath the package.

Recommended Land Pattern: 2.70 1.50 0.70 0.57

Pin Functions:

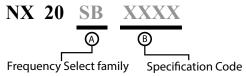
Pin	Function				
1	FS1				
2	FS0				
3	Ground				
4	Q				
5	\overline{Q}				
6	V _{CC}				

Frequency Select Table:

FS0	FS1	Output
0	0	Freq. 1*
0	1	Freq. 2*
1	0	Freq. 3*
1	1	Freq. 4*

*The output 1 to 4 are flexible can be any frequencies within the range, it could be the different clock type by customer request.

Part Ordering Information:



SaRonix-eCera[™] is a Pericom® Semiconductor company • US: +1-408-232-9100 TW: +886-3-4518888

Rev A



Programmable 5MHz to 1GHz Ultra Low Jitter PLL Crystal Oscillator 2.5 X 2.0mm

Electrical Performance

Parameter		Min.	Typ.	Max.	Units	Notes	
Output Frequency		5		1000	MHz	CMOS: 5-250 MHZ	
Supply Voltage		3.135	3.3	3.465	V		
		2.375	2.5	2.625	·		
CML/HCSL/LVDS	ML/HCSL/LVDS Supply Current			70	mA		
LVPECL Supply Cu	rrent			80	mA		
CMOS Supply Curre	ent			60	mA		
Frequency Stability		±20		±50	ppm	±20ppm is for -20°C to 70°C only	
Operating Temperat	ure Range	-40		+85	°C		
LVPECL Output Lo	gic 0, V _{OL}			V _{CC} -1.55	V		
LVPECL Output Lo	gic 1, V _{OH}	V _{CC} -1.2			V		
LVPECL Output Lo	ad		'	50Ω to V _{CC} -2V			
LVDS Output Logic	0, V _{OL}	0.9			V		
LVDS Output Logic 1, V _{OH}				1.6	V		
LVDS Output Load			100Ω & 5pF				
HCSL Output Logic 0, V _{OL}		-0.15			V		
HCSL Output Logic 1, V _{OH}				0.9	V		
HCSL Output Load			$R_S = 33$	8Ω , $Rp = 50\Omega$,	CL = 2pF (0	Output requires termination)	
CMOS Output Logic	e 0, V _{OL}			0.4	V		
CMOS Output Logic 1, V _{OH}		V _{CC} -0.4			V		
CMOS Output Load					At 15p	F	
CML Output (VOD)		350m		650m	V		
CML Output Load	CML Output Load		100Ω & 5pF (Differential)				
Duty Cycle		45		55	%	Measured 50% V _{CC}	
Rise and Fall Time				400	ps	Measured 20/80% of waveform	
Jitter, Accumulated , RMS (1-σ)				6	ps	20.000 adjacent periods	
Jitter, Phase, RMS	< 40MHz		0.4	1	ps	12kHz to 5 MHz frequency band	
	40 to 1000MHz		0.4	1	ps	12kHz to 20 MHz frequency band	
	125MHz, 156.25MHz		0.4	0.6	ps	12kHz to 20 MHz frequency band	
Jitter, pk-pk				40	ps	100,000 random periods	

Frequency Select Function

Parameter	Min.	Тур.	Max.	Units	Notes
Input Voltage (pin 1 & pin 2), FS1 & FS0 (High)	0.7 V _{CC}			V	
Input Voltage (pin 1 & pin 2), FS1 & FS0 (Low)			0.3 V _{CC}	V	
Settling Time after FS Change			10	ms	
Start up Time			10	ms	

Absolute Maximum Ratings

Parameter	Min.	Тур.	Max.	Units	Notes
Storage Temperature	-55		+125	°C	

 $\textbf{For the latest product information visit:} \ \underline{\text{http://www.pericom.com/products/crystals-and-crystal-os} \\ \text{cillators/hiflex-xo/?part=NX20SB} \\ \textbf{NX20SB} \\$ For test circuit go to: http://www.pericom.com/pdf/sre/tc-pecl-sb.pdf

For soldering reflow profile and reliability test ratings go to: http://www.pericom.com/pdf/sre/reflow.pdf

For tape and reel information go to: http://www.pericom.com/pdf/sre/tr 2520 xo.pdf

SaRonix-eCera[™] is a Pericom® Semiconductor company US: +1-408-232-9100 TW: +886-3-4518888



^{::}Stability includes all combinations of operating temperature, load changes, rated input (supply) voltage changes, initial calibration tolerance (25°C), aging (1 year at 25°C average effective ambient temperature), shock and vibration.
Phase jitter typical value is depending on output frequencies.
For specifications other than those listed, please contact sales.