


CMOS 32.768kHz

KX31Q



3.2 x 2.5mm Ceramic SMD

Product Features

- AEC-Q200 Qualified
- CMOS compatible logic levels
- Ultra low active current ($< 15\mu$ A)
- Very tight temperature stability
- Designed for standard reflow and washing techniques
- Pb-free and RoHS/Green compliant

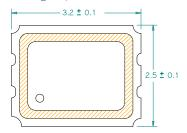
Product Description

The KX31Q Series real time clock oscillator achieves superb stability over a broad range of operating conditions. It utilizes Pericom proprietary technology to achieve ultra low current less than 15µA. The output clock signal is compatible with LVCMOS/LVTTL logic levels. The device, available on tape and reel, is contained in a 3.2 x 2.5mm surface-mount ceramic package.

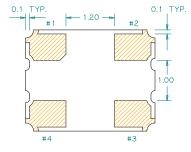
Applications

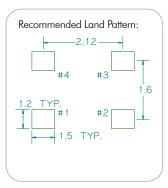
 Real-Time Clock Oscillator where low current and tight stability are needed

Package: (Scale: none; Dimensions are in mm)





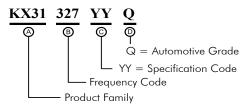




Pin Functions:

Pin	Function					
1	OE Function					
2	Ground					
3	Clock Output					
4	V_{DD}					

Part Ordering Information:



Following the above format, SaRonix-eCera part numbers will be assigned upon confirmation of exact customer requirements.

SaRonix-eCera[™] is a Pericom® Semiconductor company

US: +1-408-435-0800 TW: +886-3-4518888

• www.saronix-ecera.com

Ultra Low Current KX Series Crystal Oscillator AEC-Q200 Qualified 3.2 x 2.5mm

Electrical Performance

Parameter	Min.	Тур.	Max.	Units	Notes
Output Frequency		32.768		kHz	
	+1.71	+1.8	+1.89	V	
Supply Voltage	+2.375	+2.5	+2.625	V	
	+3.135	+3.3	+3.465	V	
Supply Current, Output Enabled		10	15	μA	At 15pF load
Supply Current, Standby Mode			0.5	μA	Output Hi-Z
Frequency Stability			±25 to ±50	ppm	See Note 1 below
Operating Temperature Range	-40		+85	°C	AECQ Grade 3
Output Logic 0, V _{OL}			0.1 V _{DD}	V	
Output Logic 1, V _{OH}	0.9 V _{DD}			V	
Output Load			15	pF	
Duty Cycle	45		55	%	measured 50% of V _{DD}
Rise and Fall Time		30	40	ns	measured 20/80% of V _{DD}
Start-up time			10	ms	

Output Enable / Disable Function

Parameter	Min.	Тур.	Max.	Units	Notes
Input Voltage (pin 1), Output Enable	0.7 V _{DD}			V	or open
Input Voltage (pin 1), Output Disable (low power standby)			0.3 V _{DD}	V	Output is Hi-Z
Internal Pullup Resistance		100		kΩ	
Output Disable Delay			100	ns	
Output Enable Delay			10	ms	

Absolute Maximum Ratings

Parameter	Min.	Тур.	Max.	Units	Notes
Storage Temperature	-55		+125	°C	

For the latest product information visit: http://www.pericom.com/products/timing/oscillators/KX31Q

For test circuit go to: http://www.pericom.com/pdf/sre/tc cmos2.pdf

For soldering reflow profile and reliability test ratings go to: http://www.pericom.com/pdf/sre/reflow.pdf

For tape and reel information go to: http://www.pericom.com/pdf/sre/tr 3225 xo.pdf



01/20/2016

As specified. Stability includes all combinations of operating temperature, load changes, rated input (supply) voltage changes, initial calibration tolerance (25°C), aging (1 year at 25°C average effective ambient temperature), shock and vibration.

For specifications other than those listed, please contact sales.